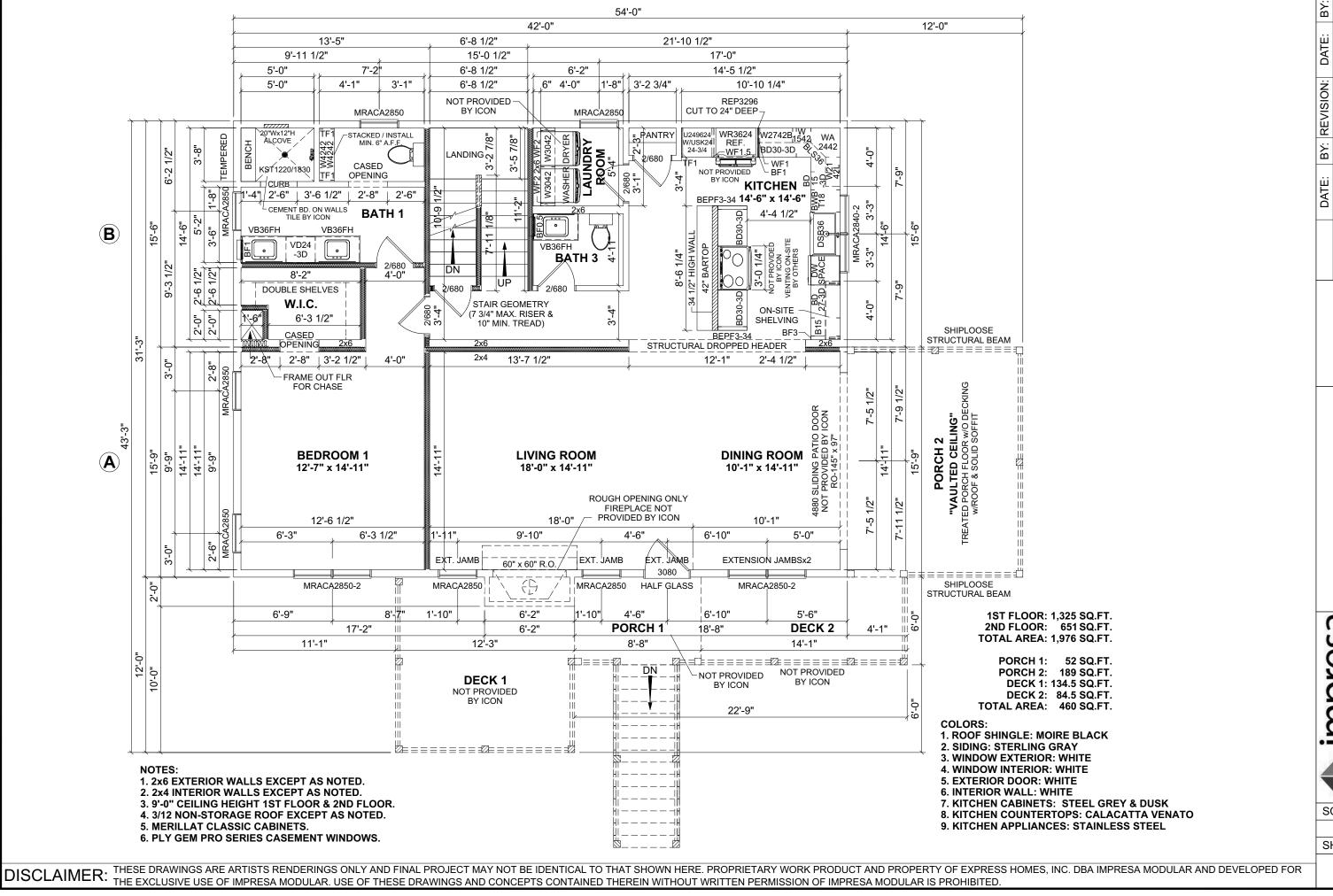
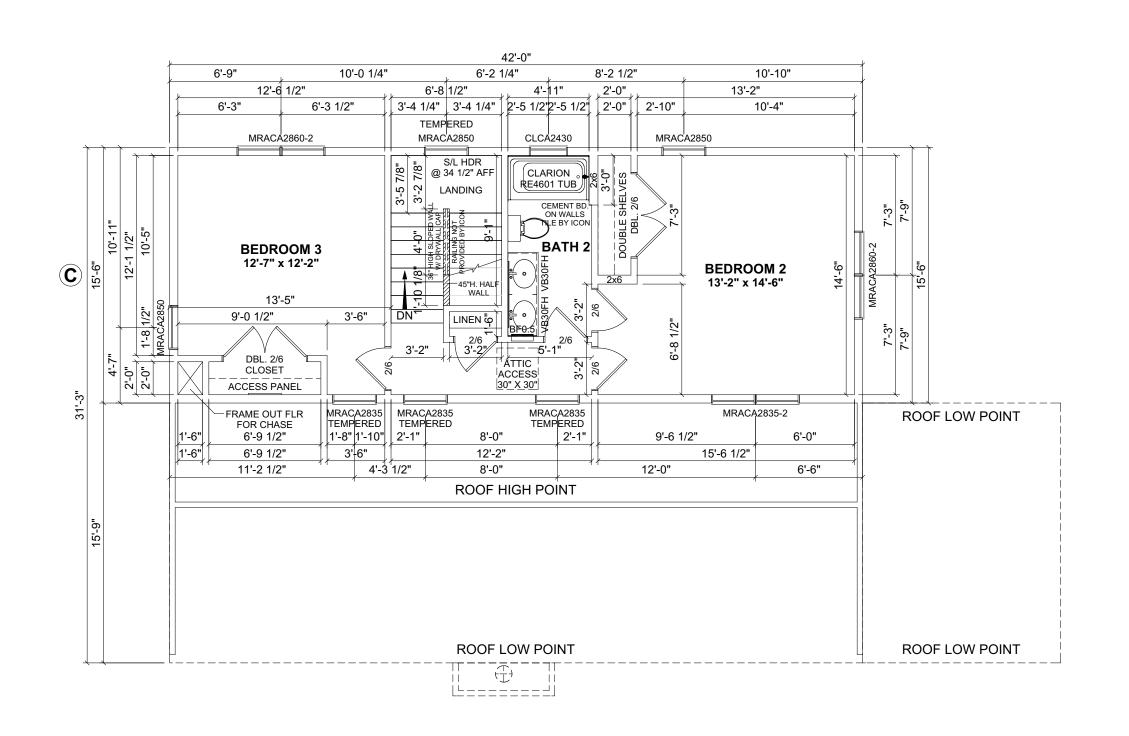


THESE DRAWINGS ARE ARTISTS RENDERINGS ONLY AND FINAL PROJECT MAY NOT BE IDENTICAL TO THAT SHOWN HERE. PROPRIETARY WORK PRODUCT AND PROPERTY OF EXPRESS HOMES, INC. DBA IMPRESA MODULAR AND DEVELOPED FOR DISCLAIMER: THESE DRAWINGS ARE ARTISTS RENDERINGS UNLY AND FINAL PROJECT WAT NOT BE IDENTICAL TO THAT SHOWN THERE. THE EXCLUSIVE USE OF IMPRESA MODULAR. USE OF THESE DRAWINGS AND CONCEPTS CONTAINED THEREIN WITHOUT WRITTEN PERMISSION OF IMPRESA MODULAR IS PROHIBITED.



DATE: REVISION: BY: MODULAR SCALE: N.T.S. SHEET:

3.0



DATE: BY: REVISION: DATE: BY:
0 09/25/2023 SC

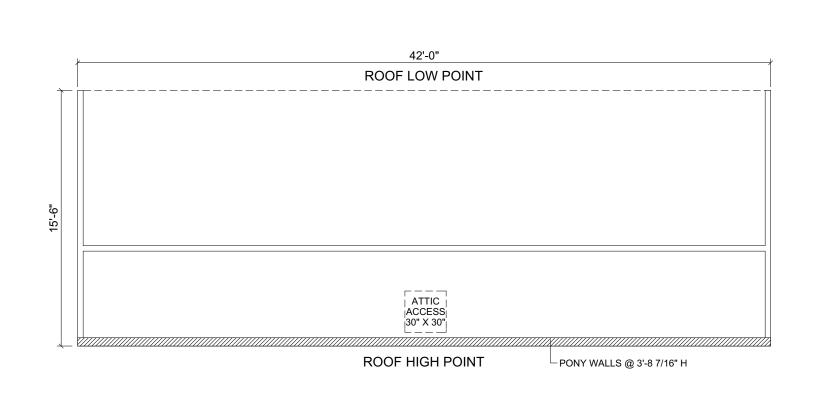
SECOND FLOOR PLAN


impresa Modul AR 1586 WINCHESTER AVE.

SCALE:

N.T.S. SHEET:

3.1





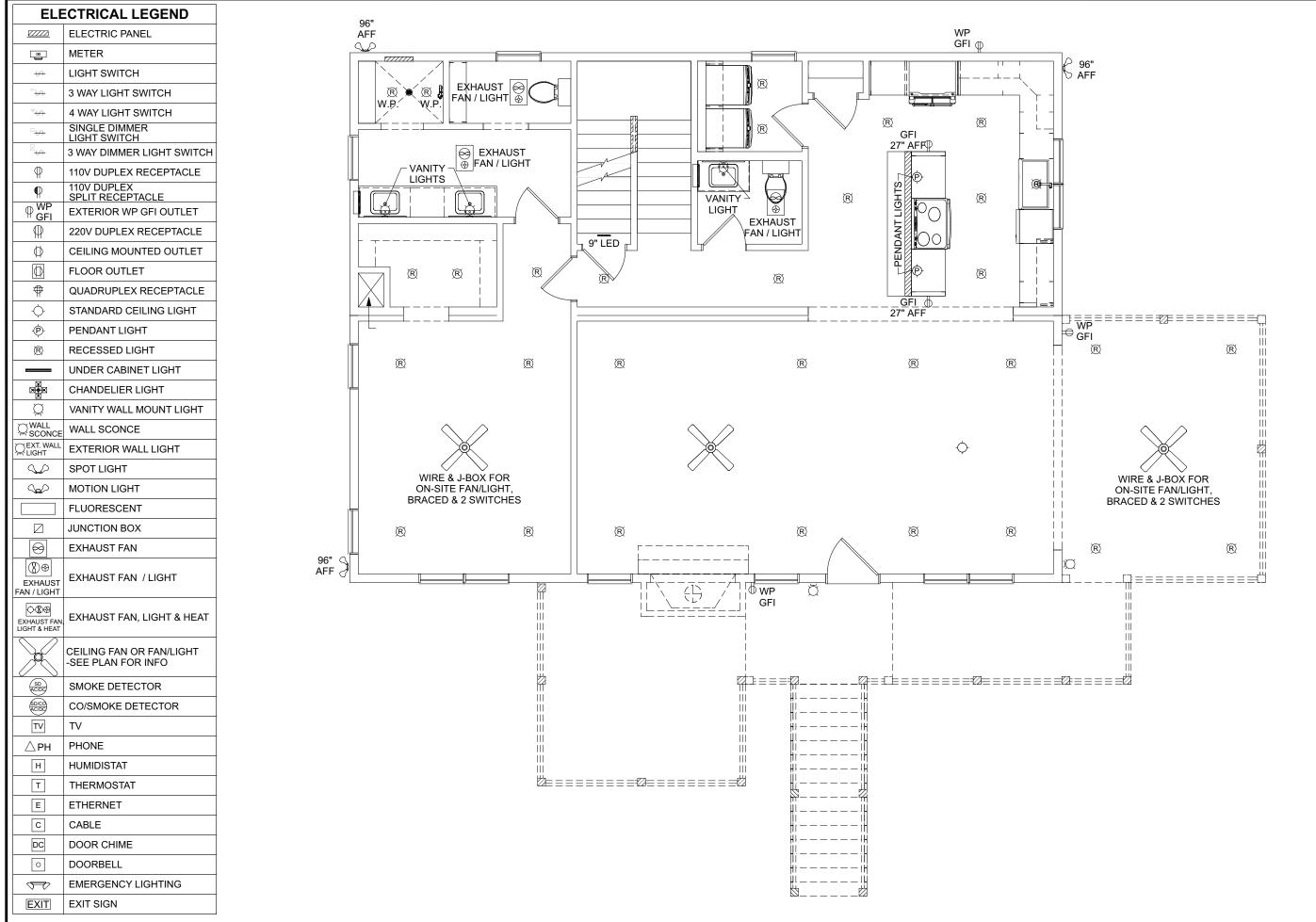
THIRD FLOOF PLAN

impresa Modular 1586 WINCHESTER AVE. MARTINSBURG, WV 25405

SCALE:

N.T.S. SHEET:

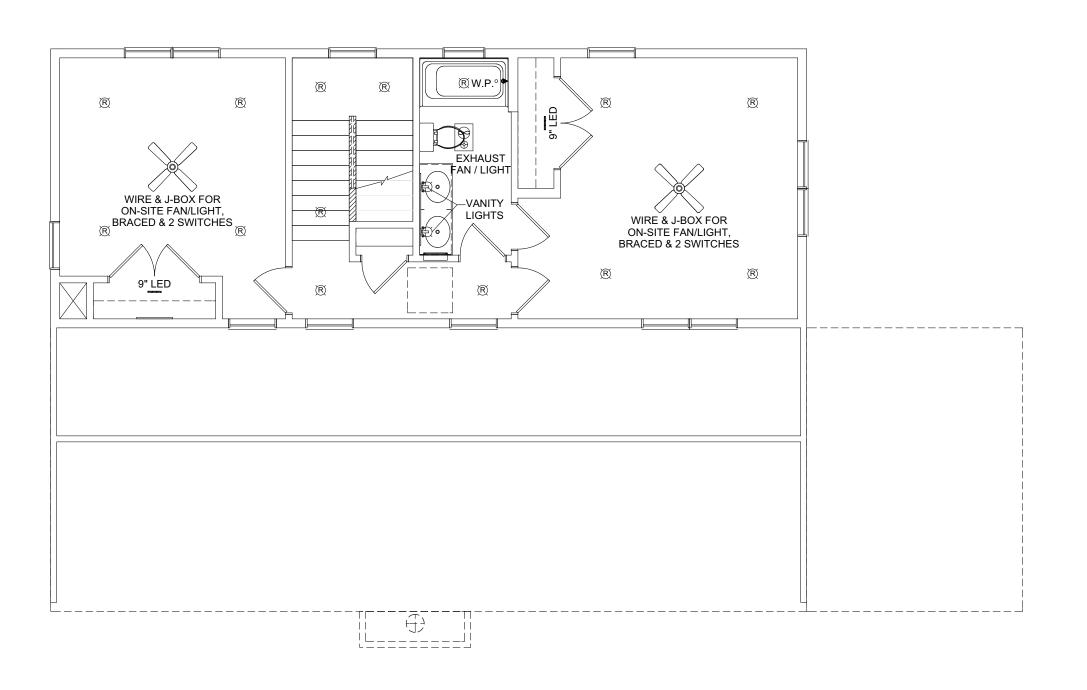
1.3



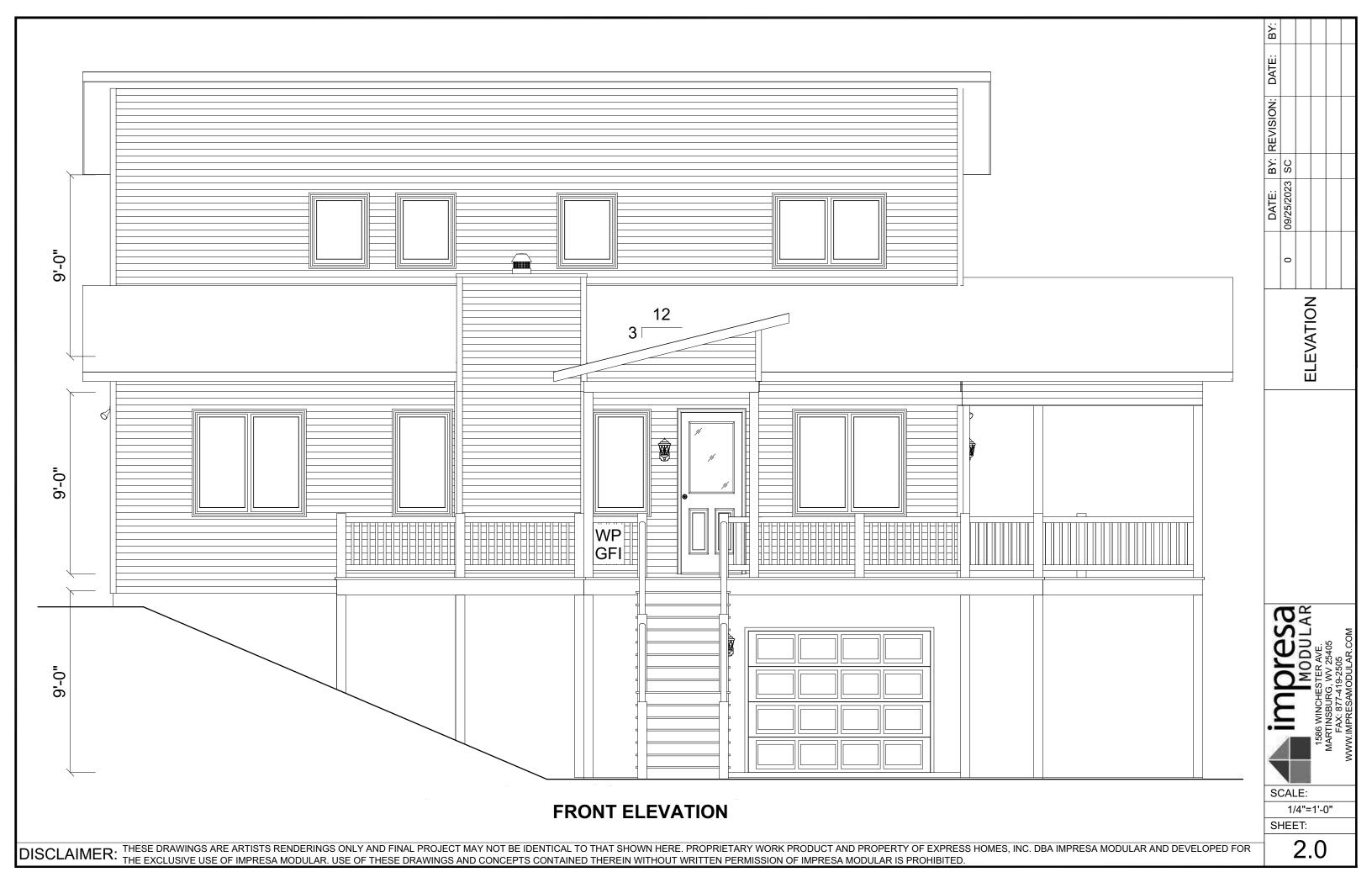
BY: DATE: BY: REVISION: DATE: E 0 FIRST FLOOR ELECTRICAL PLAN SCALE: 3/16"=1'-0" SHEET:

DISCLAIMER: THESE DRAWINGS ARE ARTISTS RENDERINGS ONLY AND FINAL PROJECT MAY NOT BE IDENTICAL TO THAT SHOWN HERE. PROPRIETARY WORK PRODUCT AND PROPERTY OF EXPRESS HOMES, INC. DBA IMPRESA MODULAR AND DEVELOPED FOR THE EXCLUSIVE USE OF IMPRESA MODULAR. USE OF THESE DRAWINGS AND CONCEPTS CONTAINED THEREIN WITHOUT WRITTEN PERMISSION OF IMPRESA MODULAR IS PROHIBITED.

ELECTRICAL LEGEND	
	ELECTRIC PANEL
	METER
<del></del>	LIGHT SWITCH
~~~~	3 WAY LIGHT SWITCH
40	4 WAY LIGHT SWITCH SINGLE DIMMER
<del>00</del>	LIGHT SWITCH
<sup>2</sup> (9)	3 WAY DIMMER LIGHT SWITCH
Ψ	110V DUPLEX RECEPTACLE 110V DUPLEX
<b>₽</b>	SPLIT RECEPTACLE
⊕ WP GFI	EXTERIOR WP GFI OUTLET
$\square$	220V DUPLEX RECEPTACLE
Ф	CEILING MOUNTED OUTLET
$\Diamond$	FLOOR OUTLET
#	QUADRUPLEX RECEPTACLE
<b>\( \)</b>	STANDARD CEILING LIGHT
·P	PENDANT LIGHT
®	RECESSED LIGHT
	UNDER CABINET LIGHT
X X	CHANDELIER LIGHT
X	VANITY WALL MOUNT LIGHT
WALL	WALL SCONCE
EXT. WALL LIGHT	EXTERIOR WALL LIGHT
A LIGHT	SPOT LIGHT
	MOTION LIGHT
	FLUORESCENT
	JUNCTION BOX
€	EXHAUST FAN
EXHAUST FAN / LIGHT	EXHAUST FAN / LIGHT
EXHAUST FAN, LIGHT & HEAT	EXHAUST FAN, LIGHT & HEAT
	CEILING FAN OR FAN/LIGHT -SEE PLAN FOR INFO
SD AC/DC	SMOKE DETECTOR
SD/CO AC/DO	CO/SMOKE DETECTOR
TV	TV
△PH	PHONE
Н	HUMIDISTAT
Т	THERMOSTAT
Е	ETHERNET
С	CABLE
DC	DOOR CHIME
0	DOORBELL
<del></del>	EMERGENCY LIGHTING
EXIT	EXIT SIGN



BY: DATE: DATE: BY: REVISION: 09/25/2023 SC 0 SECOND FLOOR ELECTRICAL PLAN SCALE: 3/16"=1'-0" SHEET: 1.4







## **LEFT ELEVATION**

ΒΥ:

DATE:

DATE: BY: REVISION: 09/25/2023 SC

ELEVATION

