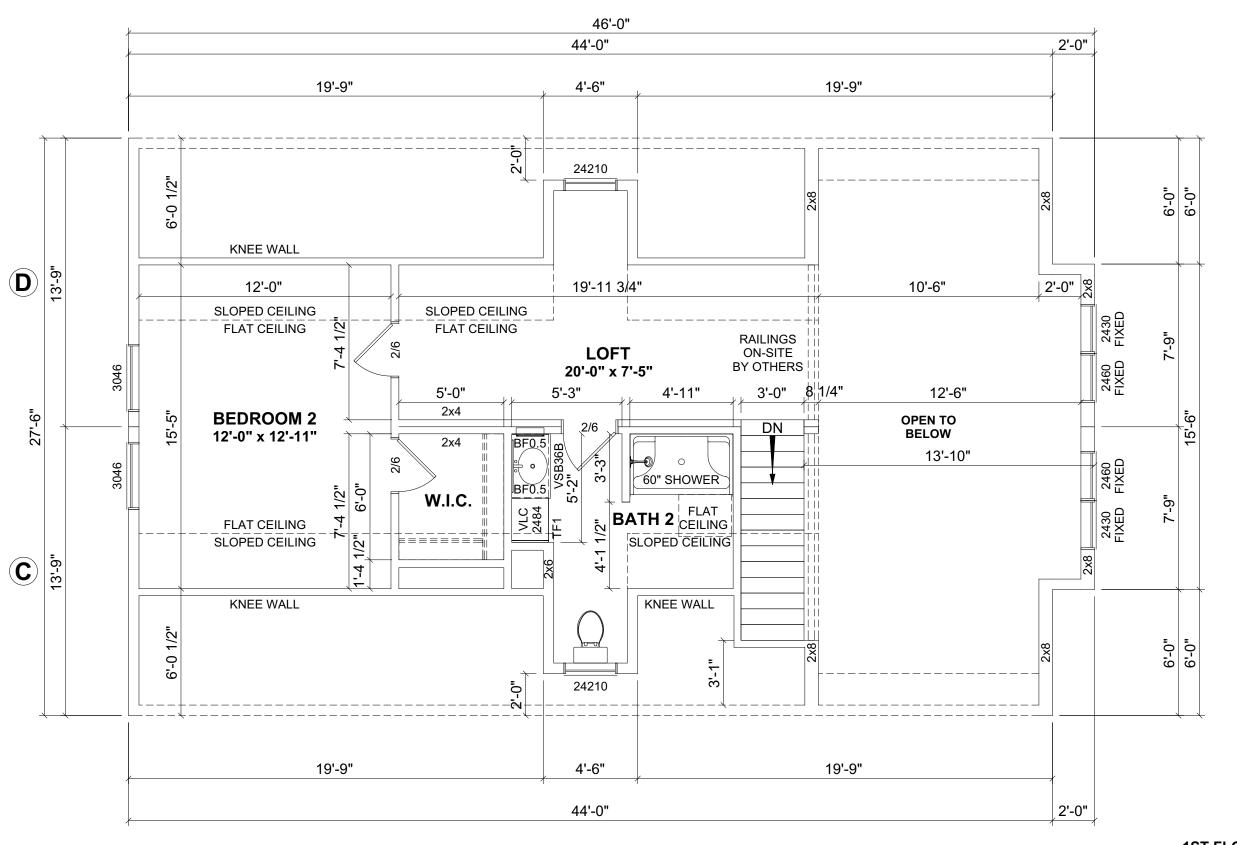


DISCLAIMER: THESE DRAWINGS ARE ARTISTS RENDERINGS UNLY AND FINAL PROJECT WAT NOT BE IDENTICAL TO THAT SHOWN TELE. THE EXCLUSIVE USE OF IMPRESA MODULAR. USE OF THESE DRAWINGS AND CONCEPTS CONTAINED THEREIN WITHOUT WRITTEN PERMISSION OF IMPRESA MODULAR IS PROHIBITED.

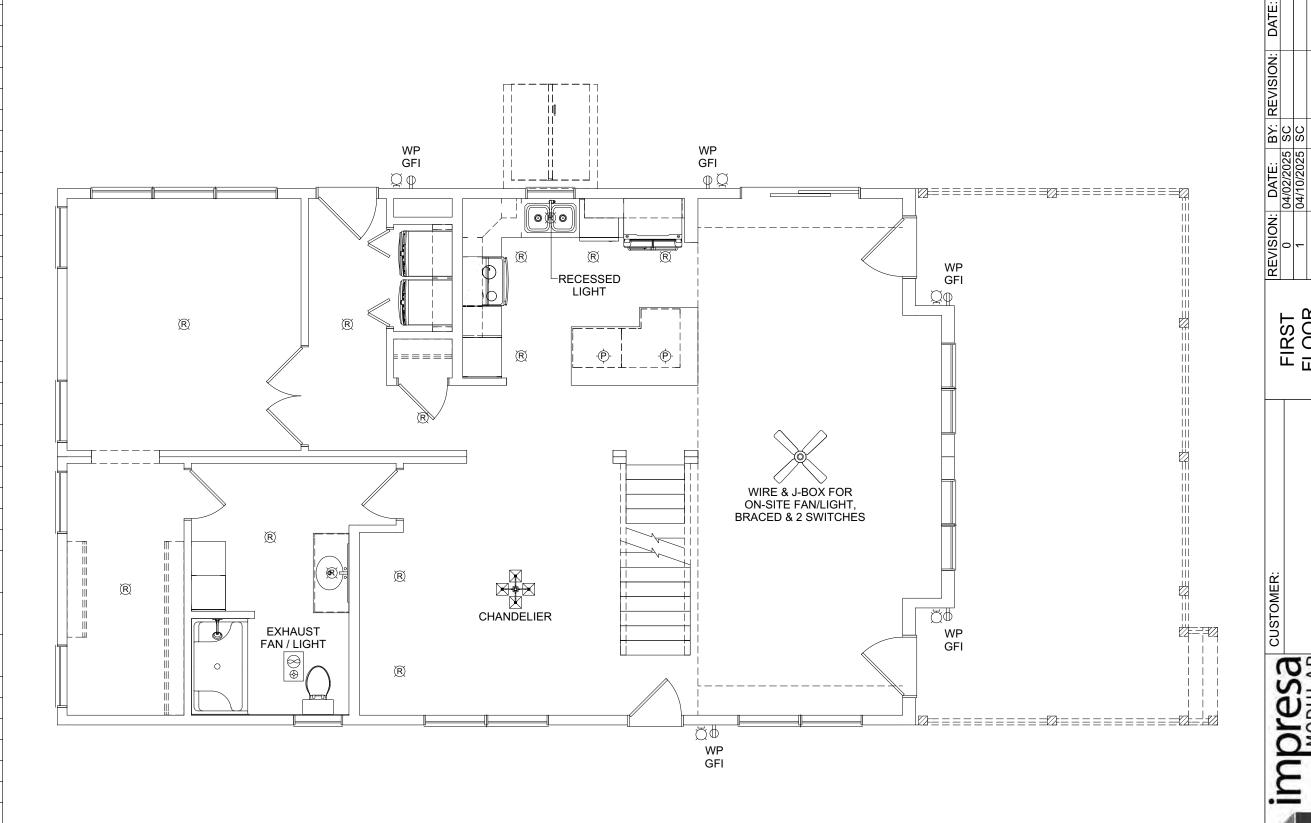


1ST FLOOR: 1,241 SQ.FT. 2ND FLOOR: 531 SQ.FT. TOTAL AREA: 1,772 SQ.FT.

DECK: 354 SQ.FT.

REVISION: SECOND FLOOR PLAN CUSTOMER: SCALE: N.T.S. SHEET: 1.2

FIF	CTDICAL I FOEND
ELE	ECTRICAL LEGEND
<u> </u>	ELECTRIC PANEL
-	METER
<del></del>	LIGHT SWITCH
~ <del>5</del>	3 WAY LIGHT SWITCH
4 <del>.</del>	4 WAY LIGHT SWITCH SINGLE DIMMER
<del>-0</del>	LIGHT SWITCH
- <del>2</del>	3 WAY DIMMER LIGHT SWITCH
Ψ	110V DUPLEX RECEPTACLE 110V DUPLEX
♥ WD	SPLIT RECEPTACLE
⊕ WP GFI	EXTERIOR WP GFI OUTLET
$\square$	220V DUPLEX RECEPTACLE
Ф	CEILING MOUNTED OUTLET
$\Diamond$	FLOOR OUTLET
#	QUADRUPLEX RECEPTACLE
<b>\( \rightarrow \)</b>	STANDARD CEILING LIGHT
•	PENDANT LIGHT
®	RECESSED LIGHT
	UNDER CABINET LIGHT
X X X	CHANDELIER LIGHT
ğ	VANITY WALL MOUNT LIGHT
WALL	WALL SCONCE
EXT. WALL	EXTERIOR WALL LIGHT
0.0	SPOT LIGHT
<b>Q</b>	MOTION LIGHT
	FLUORESCENT
	JUNCTION BOX
$\otimes$	EXHAUST FAN
EXHAUST FAN / LIGHT	EXHAUST FAN / LIGHT
EXHAUST FAN, LIGHT & HEAT	EXHAUST FAN, LIGHT & HEAT
	CEILING FAN OR FAN/LIGHT -SEE PLAN FOR INFO
SD AC/DO	SMOKE DETECTOR
SD/CO AC/DC	CO/SMOKE DETECTOR
TV	TV
△PH	PHONE
Н	HUMIDISTAT
Т	THERMOSTAT
Е	ETHERNET
С	CABLE
DC	DOOR CHIME
0	DOORBELL
<b>₹</b>	EMERGENCY LIGHTING
EXIT	EXIT SIGN
•	•



DISCLAIMER: THESE DRAWINGS ARE ARTISTS RENDERINGS ONLY AND FINAL PROJECT MAY NOT BE IDENTICAL TO THAT SHOWN HERE. PROPRIETARY WORK PRODUCT AND PROPERTY OF EXPRESS HOMES, INC. DBA IMPRESA MODULAR AND DEVELOPED FOR THE EXCLUSIVE USE OF IMPRESA MODULAR. USE OF THESE DRAWINGS AND CONCEPTS CONTAINED THEREIN WITHOUT WRITTEN PERMISSION OF IMPRESA MODULAR IS PROHIBITED.

1.3

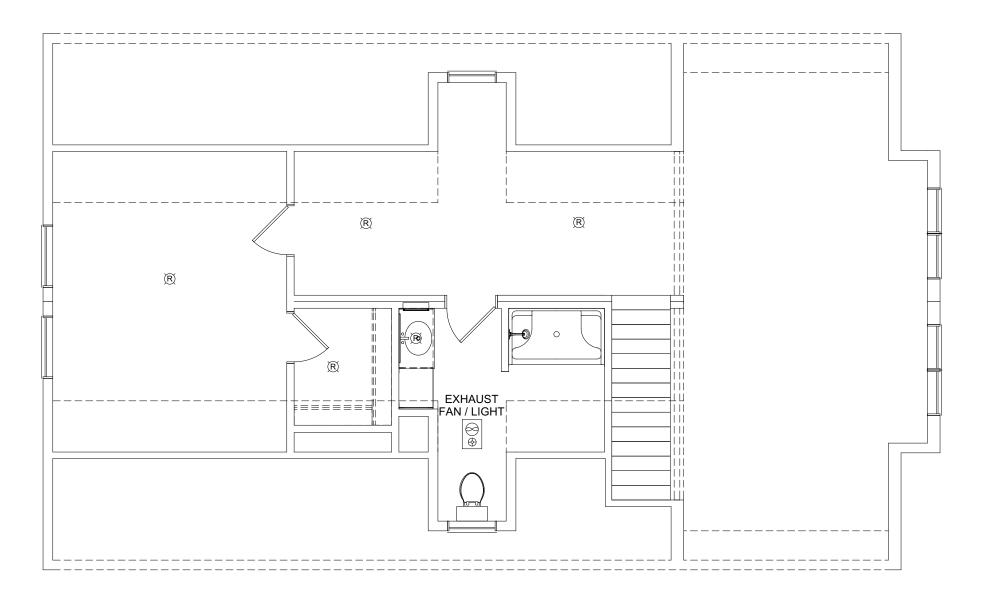
N.T.S.

SCALE:

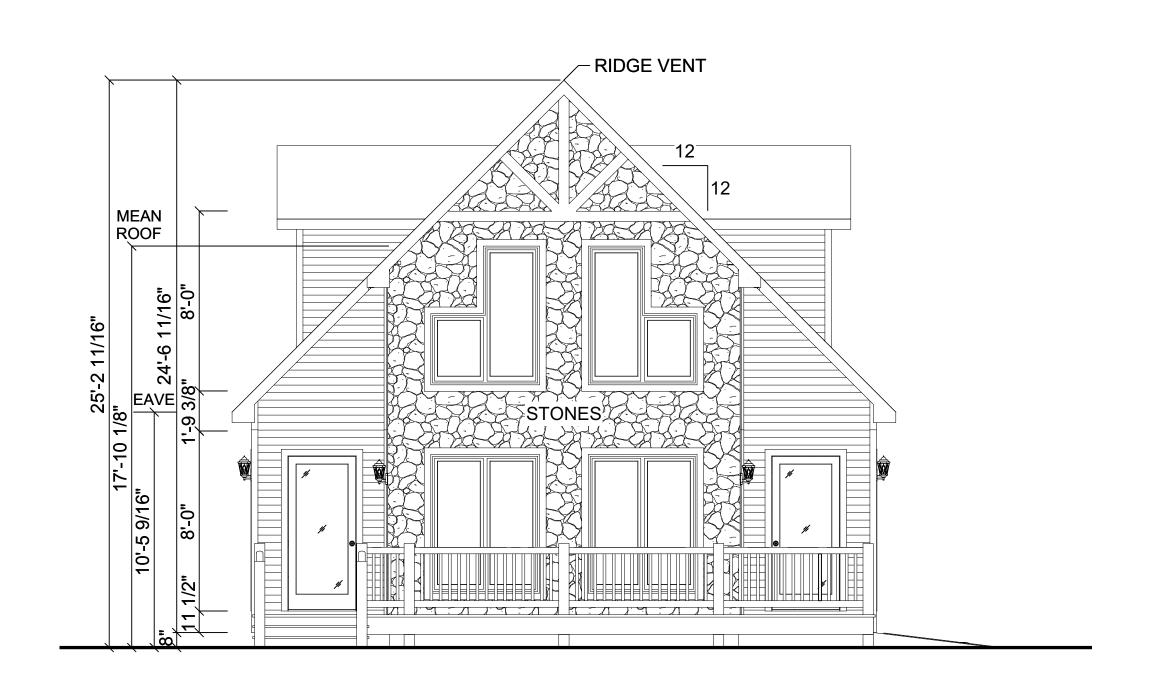
SHEET:

FIRST FLOOR ELECTRICAL PLAN

ELE	CTRICAL LEGEND
<u> </u>	ELECTRIC PANEL
	METER
<del>()</del>	LIGHT SWITCH
~ <del>\</del>	3 WAY LIGHT SWITCH
4 <del>.</del> O-	4 WAY LIGHT SWITCH
<u>-</u>	SINGLE DIMMER
<sup>8</sup> 0	LIGHT SWITCH  3 WAY DIMMER LIGHT SWITCH
Φ	110V DUPLEX RECEPTACLE
0	110V DUPLEX
⊕ WP	SPLIT RECEPTACLE  EXTERIOR WP GFI OUTLET
	220V DUPLEX RECEPTACLE
	CEILING MOUNTED OUTLET
	FLOOR OUTLET
<del>□</del>	QUADRUPLEX RECEPTACLE
<u>"</u>	STANDARD CEILING LIGHT
<b>P</b>	PENDANT LIGHT
(R)	RECESSED LIGHT
	UNDER CABINET LIGHT
	CHANDELIER LIGHT
<u> </u>	VANITY WALL MOUNT LIGHT
WALL	WALL SCONCE
SCONCE EXT. WALL LIGHT	EXTERIOR WALL LIGHT
₩ LIGHT	SPOT LIGHT
	MOTION LIGHT
	FLUORESCENT
	JUNCTION BOX
	EXHAUST FAN
®⊕ EXHAUST FAN / LIGHT	EXHAUST FAN / LIGHT
EXHAUST FAN LIGHT & HEAT	EXHAUST FAN, LIGHT & HEAT
	CEILING FAN OR FAN/LIGHT -SEE PLAN FOR INFO
SD AC/DO	SMOKE DETECTOR
SD/CO AC/DO	CO/SMOKE DETECTOR
TV	TV
△PH	PHONE
Н	HUMIDISTAT
Т	THERMOSTAT
E	ETHERNET
С	CABLE
DC	DOOR CHIME
0	DOORBELL
<b>₹</b>	EMERGENCY LIGHTING
EXIT	EXIT SIGN



	S	S	(	CUSTOMER:		REVISION:	REVISION: DATE: BY: REVISION: DATE: BY:	3Y: REVISIC	N: DA	E: B	λ.
	HE	C			SECOND	0	04/02/2025 SC	SC			
	ΞE	ALI N				-	04/10/2025 SC	SC			
1.	T:	L: √.7	MODULAR		FLOOR						
4		ī.S	1586 WINCHESTER AVE.	ADDRESS:	FIECTRICAL						
Ļ			MARTINSBURG, WV 25405								
			FAX: 877-419-2505	•	PLAN						
			WWW.IMPRESAMODULAR.COM								



## **FRONT ELEVATION**

		_		_			
DATE:							
REVISION:							
REVISION: DATE: BY: REVISION:	04/02/2025 SC	04/10/2025 SC					
REVISION:	0	_					
CUSTOMER:				ADDRESS:		•	-
(00000000000000000000000000000000000000	T S D L D L D L D L D L D L D L D L D L D		MODULAR	586 WINCHESTER AVE.	MARTINSBURG, WV 25405	FAX: 877-419-2505	WWW.IMPRESAMODULAR.COM
S	CA	ALI	E:		- M		WWV
		١	١.٦	.s			
S	HE	ΞΕ	T:				

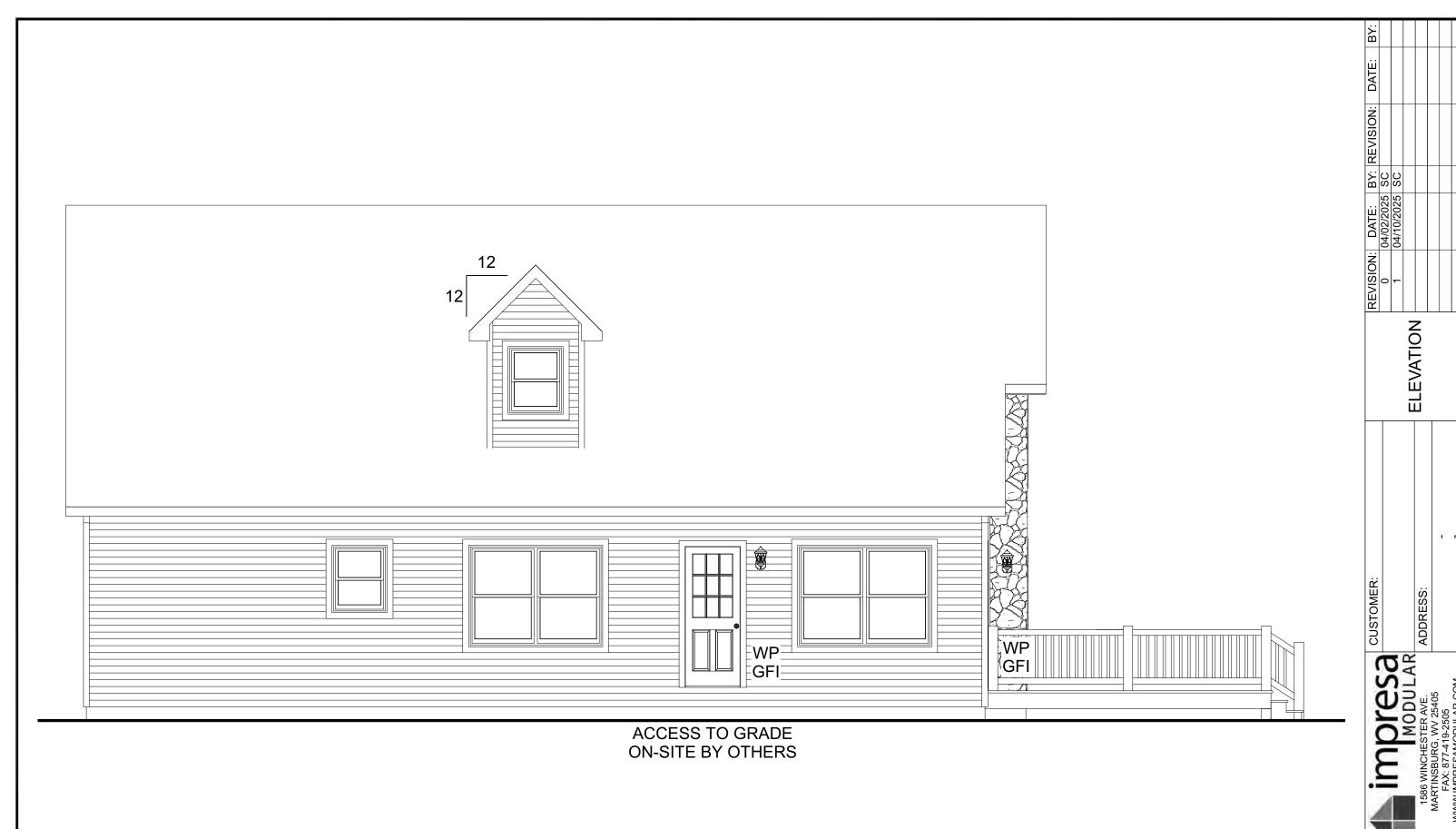
2.0

DISCLAIMER: THESE DRAWINGS ARE ARTISTS RENDERINGS ONLY AND FINAL PROJECT MAY NOT BE IDENTICAL TO THAT SHOWN HERE. PROPRIETARY WORK PRODUCT AND PROPERTY OF EXPRESS HOMES, INC. DBA IMPRESA MODULAR AND DEVELOPED FOR THE EXCLUSIVE USE OF IMPRESA MODULAR. USE OF THESE DRAWINGS AND CONCEPTS CONTAINED THEREIN WITHOUT WRITTEN PERMISSION OF IMPRESA MODULAR IS PROHIBITED.



			ADDRESS:   ELEVATION	•	_
REVISION:	0	<b>,</b>	 		
REVISION: DATE: BY: REVISION: DATE:	04/02/2025 SC	04/10/2025 SC			
DAT					
E: BY:					

**REAR ELEVATION** 



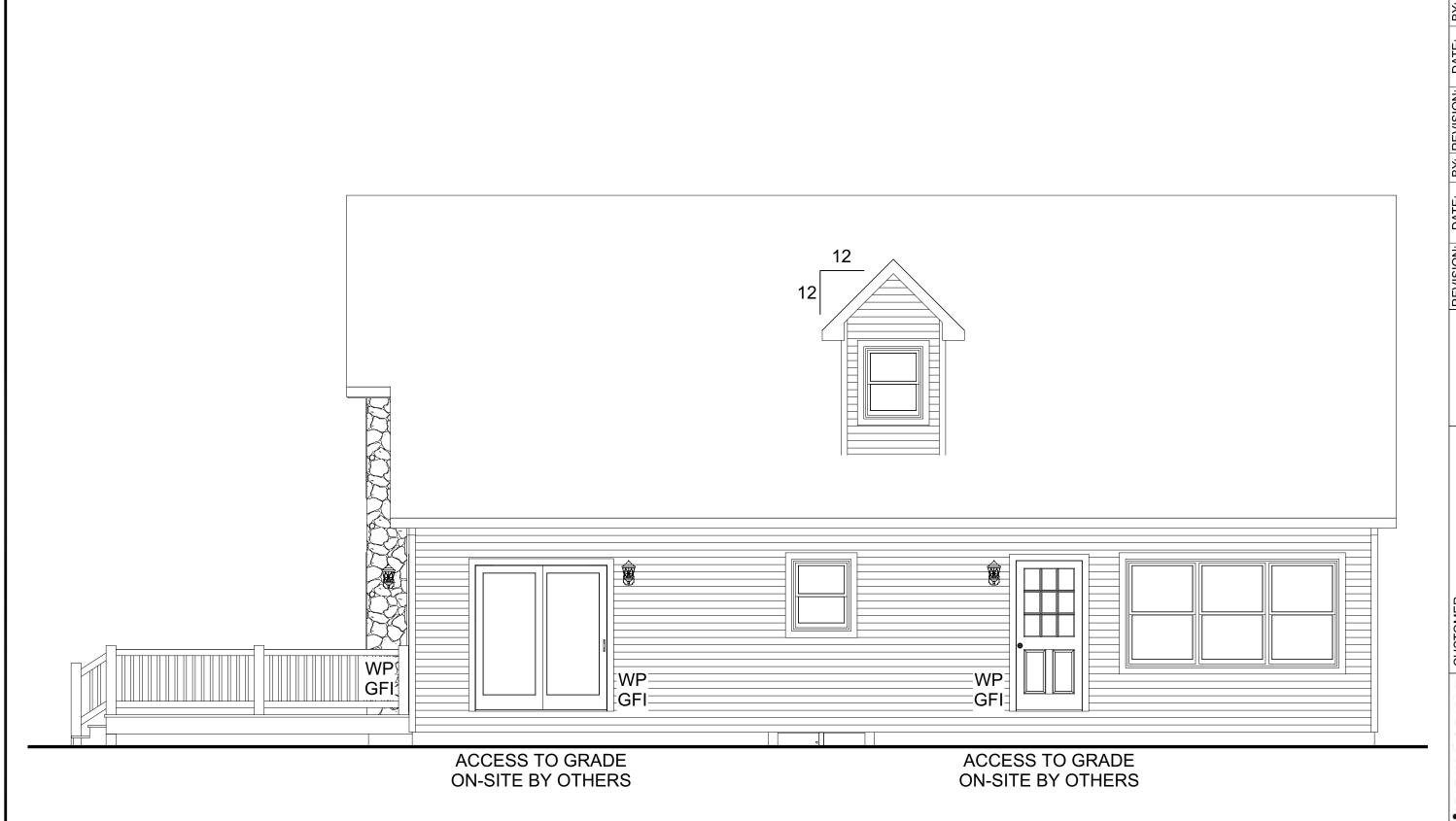
## **LEFT ELEVATION**

SCALE:

N.T.S.

SHEET:

2.2



## **RIGHT ELEVATION**

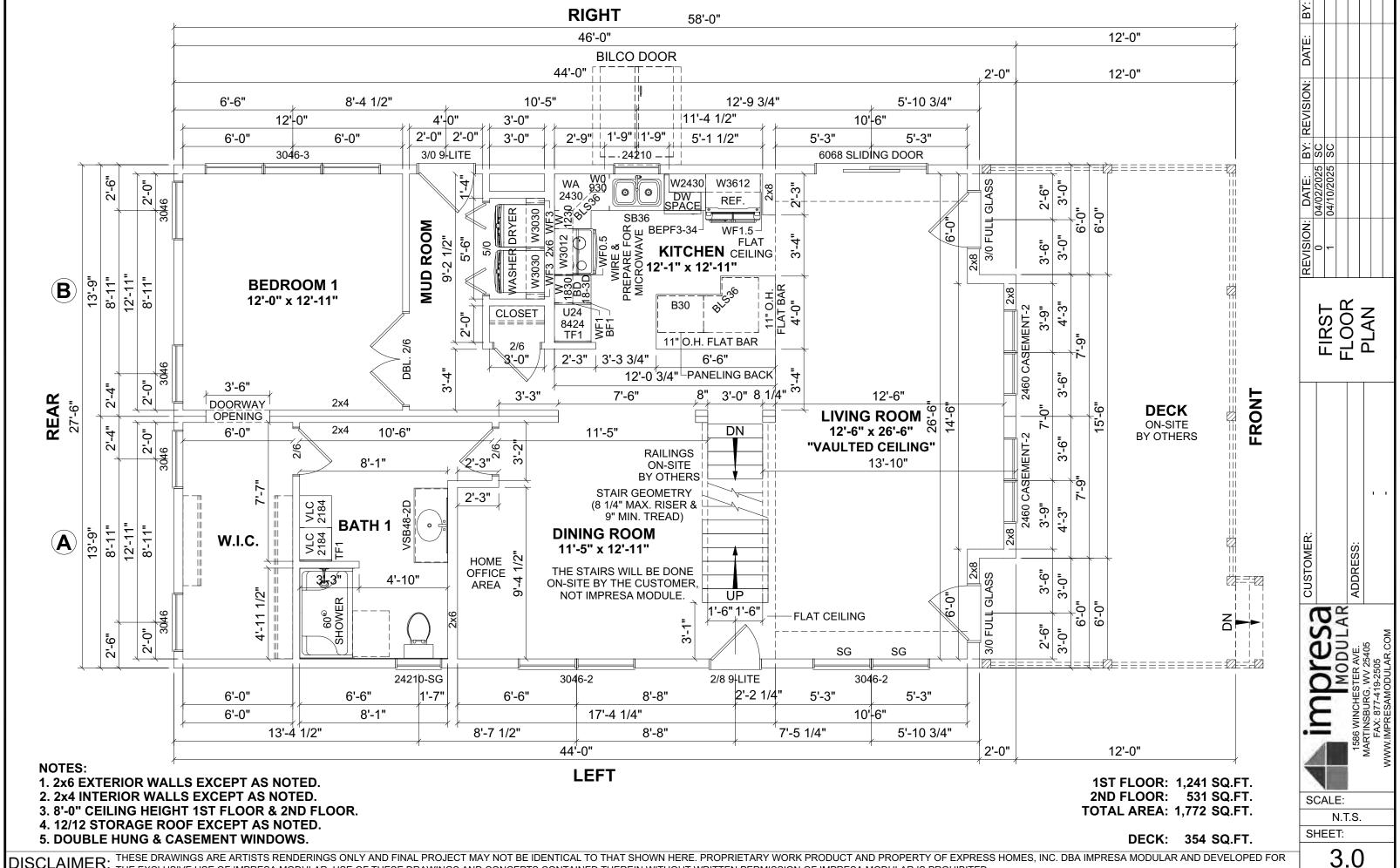
DISCLAIMER: THESE DRAWINGS ARE ARTISTS RENDERINGS ONLY AND FINAL PROJECT MAY NOT BE IDENTICAL TO THAT SHOWN HERE. PROPRIETARY WORK PRODUCT AND PROPERTY OF EXPRESS HOMES, INC. DBA IMPRESA MODULAR AND DEVELOPED FOR THE EXCLUSIVE USE OF IMPRESA MODULAR. USE OF THESE DRAWINGS AND CONCEPTS CONTAINED THEREIN WITHOUT WRITTEN PERMISSION OF IMPRESA MODULAR IS PROHIBITED.

 
 REVISION:
 DATE:
 BY:
 REVISION:

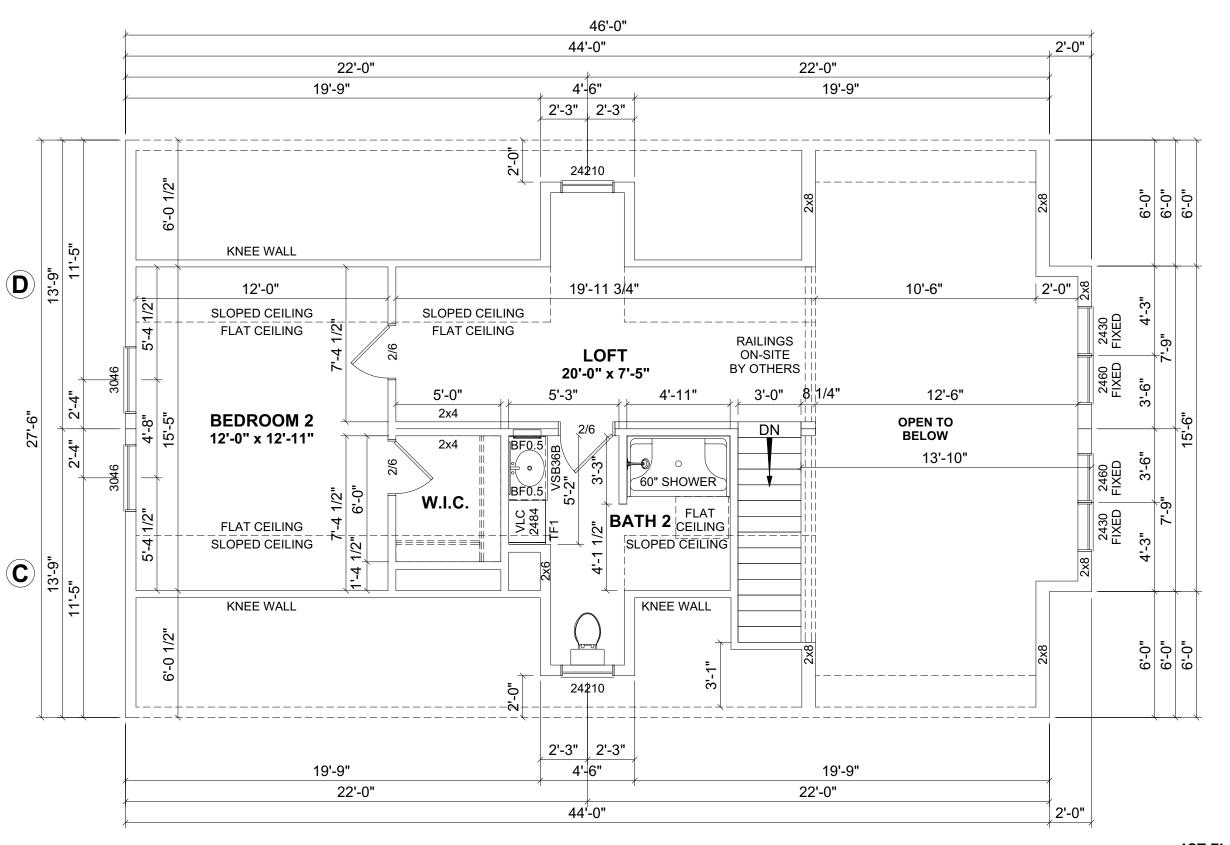
 0
 04/02/2025
 SC

 1
 04/10/2025
 SC
 ELEVATION IMDICESA
1586 WINCHESTER AVE.
MARTINSBURG, WV 25405
FAX: 877-419-2505 SCALE: N.T.S. SHEET:

2.3



DISCLAIMER: THESE DRAWINGS ARE ARTISTS RENDERINGS ONLY AND FINAL PROJECT MAY NOT BE IDENTICAL TO THAT SHOWN HERE. PROPRIETARY WORK PRODUCT AND PROPERTY OF EXPRESS HOMES, INC. DBA IMPRESA MODULAR AND DEVELOPED FOR THE EXCLUSIVE USE OF IMPRESA MODULAR. USE OF THESE DRAWINGS AND CONCEPTS CONTAINED THEREIN WITHOUT WRITTEN PERMISSION OF IMPRESA MODULAR IS PROHIBITED.



1ST FLOOR: 1,241 SQ.FT. 2ND FLOOR: 531 SQ.FT. TOTAL AREA: 1,772 SQ.FT.

DECK: 354 SQ.FT.

 
 REVISION:
 DATE:
 BY:
 REVISION:

 0
 04/02/2025
 SC

 1
 04/10/2025
 SC
 SECOND FLOOR PLAN CUSTOMER: SCALE: N.T.S. SHEET: 3.1

DATE: